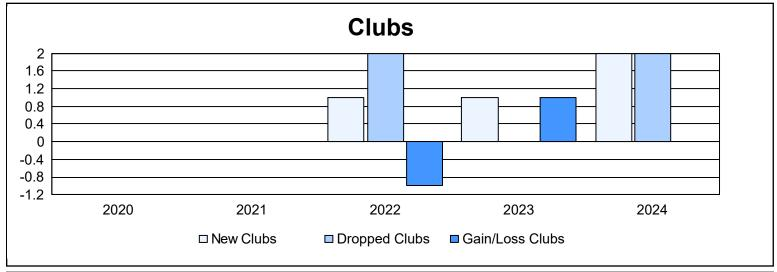
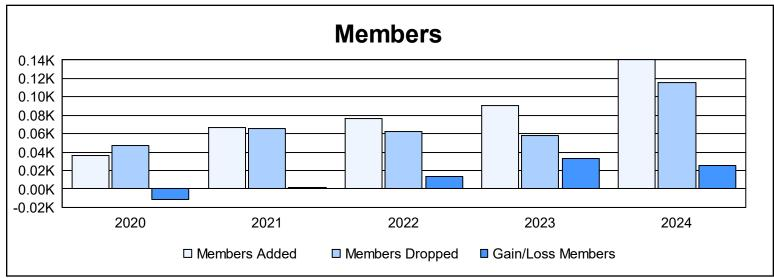
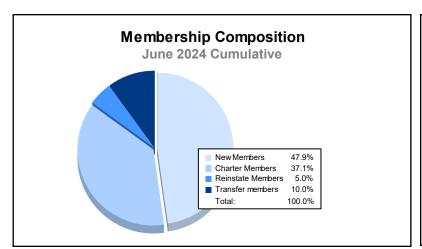
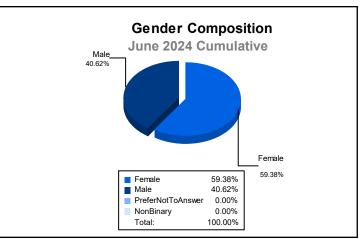
District 63 As of June 2024 Cumulative

Year	New Clubs	Dropped Clubs	Gain/ Loss Clubs	New Members	Charter Members	Reinstate Members	Transfer Members	Total Member Added	Total Members Dropped	Gain/ Loss Members
2019-2020	0	0	0	29	2	3	2	36	47	-11
2020-2021	0	0	0	63	1	1	2	67	66	1
2021-2022	1	2	-1	45	22	0	9	76	62	14
2022-2023	1	0	1	60	26	0	5	91	58	33
2023-2024	2	2	0	67	52	7	14	140	115	25
Average	1	1	0	53	21	2	6	82	70	12









MBR0065 Page 2 of 2 9/11/2024 1:36:06PM